

# LED SHOEBOX LUMINAIRE HL





#### **GENERAL DESCRIPTION**

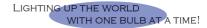
Apex Lighting shoebox led luminaire has a beautiful low profile design intended for outdoor wall mounted applications, combines the latest in LED technology including weathertight Ip65 LED driver and thermal management. High-performance illumination that lasts 50,000HRS.It's ideal for replacing 950-1000W Metal Halide, with typical energy savings of 80%.

#### **APPLICATION**

Parking Lot, Road Ways, Square Parks, Outdoor Lighting Area Lights etc.

#### **ELECTRIC CHARACTERISTIC**

Specification/Model	AL-SBC7-450W-120V-50K-A-SP				
LED Chips	SMD 3030				
Input power	450W				
Lumens output	58500 LM				
Efficiency	130LM/W				
CRI	>72Ra				
Color Temperature	2700-5700K				
Input voltage	100-277V Mean Well HLG-240H-48B*2(1-10Vdc Dimmer)				
Light distribution type	TypeⅢ				
Working temperature	-20°C T0 45°C				
Junction temperature	<75℃				
lamps efficiency	≥90%				
Certificate	UL, DLC				
Equivalent	950-1000W MH/HPS				



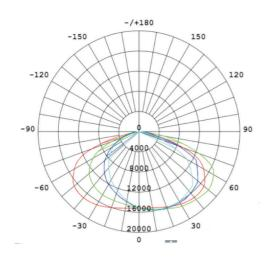


# LED SHOEBOX LUMINAIRE HL

#### **ORDERING INFORMATION**

Product	Power	Replacement	Color Temperature	Photocell	Furnish	Head connector
AL-SBC7-450W-120V-50K-A-SP	450W 3 module	950-1000W MH/HPS		N not photocel	T-Black Z-Brown C-Coffe	A: see below B
				Y yes photocell		С

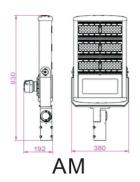
### **PHOTOMETRICS**

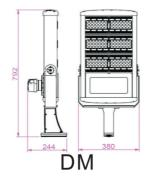


#### **CONNECTOR OPTIONS**



### **DIMENSIONS**







## PROJECTED LED LUMEN MAINT.

Operating hours	0	25000	50000
Lumen maintenace factor	1	0.91	0.8

Data references the extrapolated performance projections for the SHOEBOX LED platform in a 25°C ambient, based on 10,000 hours of LED testing (tested per IESNA LM-80-08 and projected per IESNA TM-21-11).

