

300W LED SHOEBOX LIGHT























APEX LIGHTING LED SHOEBOX LIGHT series can be widely used in outdoor lighting (Wet location), Excellent for Museums, Art Galleries, Underground parking lot, Buildings, The lawn, Industrial areas, Residential areas, Sidewalks, Parking lot, Schools and etc, and many more applications.

FEATURES

- Lumileds LED, high luminous efficiency and long working life.
- High efficiency LED Driver, the wide range input voltage AC120-277V/AC200-480V.
- Die Cast aluminium cooling design,high quality and better cooling for LED Tj < 85°C. Excellent
- Optics design, greatly improve the light utilization and evenness.
- Motion sensor Control Available (Option)

ORDERING INFORMATION

Example	e: WSD-SI	B30W27->	(XK-Z[D,W,E	3,S]-TN[T2,	T3,T4,T5]-U[S,A,T]-Y[B	lank,P]-#	[Blank,M]
AL	SB	30W	27	XXK	Z	TN	U	Υ	#
Conmpany	Product	Power	Voltage	Color Temp	Finish	Light Angle	Mounting Mean	Control	Control
	SB	30W(300W)	27	40K(4000K)	D(Dark Bronze)	T2(Type II)	S(slip fitter)	Р	M
APEX LIGHTING	SHOEBOX		AC120-277V	50K(5000K)	W(White)	T3(Type III)	A(Arm)	Photocell	Motion sensor
			48	±500K	B(Black)	T4(Type IV)	T(Trunnion)		
			AC200-480V		S(Silvery)	T5(Type V)			

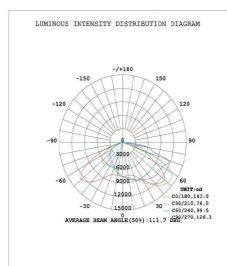


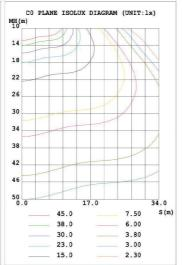
300W LED SHOEBOX LIGHT

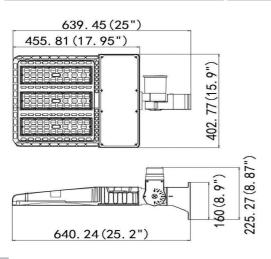
ELECTRIC CHARACTERISTICS

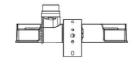
AL-SB30W27-XXK-Z-TN-U-Y-#								
Power	300W	Lighting Angle	Type II, III, IV,V					
Input Voltage	AC120-277V/AC200-480V	LED Brightness Decay	<5%/6000 hrs					
PF	>0.95	Working Life	>50000 hrs					
Driver Efficiency	>90%	Working Temperature	-30 - +45℃					
Luminous Flux	39000 Lm	Storage Temperature	-40 -+80°C					
Color Temperature	4000K/5000K	Protection Level	Wet Location/IP65					
CRI	Ra>70	Cable	3 core, 18AWG					
Optional dimming function	1-10Vdc							


PHOTOMTRICS











Specifications

Unit: inch(mm)

Structure Features

- Shell materials: Aluminum & PC.
- Finish: Dark Bronze/White
- Net weight: 11.5Kg (25.4 lbs)
- Product Size:639mm*402mm*160mm
- Carton Size:600mm*470mm*160mm